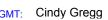


MONTHLY MEMBERSHIP PROGRESS REPORT

District 14 H

Results as of: 7/31/2016

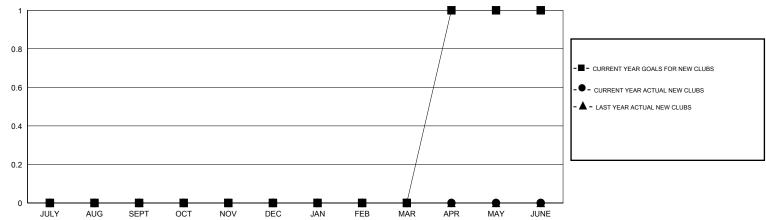


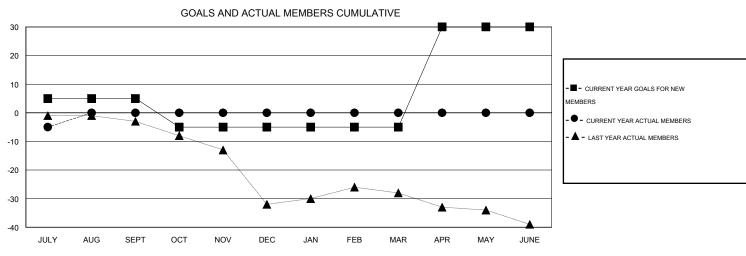
LOCATION PENNSYLVANIA

 $\mathsf{GMT}\;\mathsf{CA}\;1$

Clubs RESULTS FOR 2016-2017					Members				
					RESULTS FOR 2016-2017				
QUARTER	NEW CLUB GOAL	NEW CLUBS	DROPPED CLUBS	NET GAIN/LOSS	QUARTER	NEW MEMBER GOAL	CHARTER AND NEW MEMBERS ADDED	DROPPED MEMBERS	NET GAIN/LOSS
JULY/AUG/SEPT	0	0	0	0	JULY/AUG/SEPT	5 -10	0	5 0	-5 0
OCT/NOV/DEC JAN/FEB/MAR APR/MAY/JUNE	0	0	0	0	OCT/NOV/DEC JAN/FEB/MAR APR/MAY/JUNE	0	0	0	0

GOALS AND ACTUAL NEW CLUBS CUMULATIVE





DROPPED CLUBS: 0	0 CLUBS OF 30 ADDED 1 OR MORE NEW MEMBERS	GENDER DISTRIBUTION		
	NEW WEWDERS	MALE	693 (76.83%)	
	=	FEMALE	209 (23.17%)	
DROPPED MEMBERS				
DECEASED 1	CLICK HERE FOR HEALTH			
CLUB CANCELLED 0	ASSESSMENT DATA	FAMILY UNIT MEMBERS		151 73
OTHER 4		HEAD OF HOUSEHOLD		
TOTAL 5	_	NON-HEAD OF HOUSEHOL	78	